

Pneumatic rolling machines

Torque-control pneumatic rolling machines for tube bundle heat exchangers manufacture and maintenance

Production

Tube rolling system





A winning story since 1961

The Beginning

At the end of the 1950s, Domenico Franco Agostino became the Italian representative of Albert Otto, a German manufacturer of tube expanders. In 1961 Franco Agostino's Albert Otto Italiana was founded and in 1972, after purchasing an area of 10,000 square metres in the municipality of Bagnolo Cremasco, Maus Italia Sas was established.

The Growth

In 1976 his son Stefano, a mechanical engineer, joined the company. Together with his father, he studied products, introduced new machinery onto the market and filed the first patents by Maus Italia. Above all, Stefano was firmly convinced that people are the very heart of a company's success. Therefore, he invested in human capital by valuing people and roles, and he surrounded himself with skilled operators as well as technical, commercial and administrative collaborators. The result was a winning, competent and proactive team.

His daughter Anna - also a mechanical engineer - has been working in the company since 2016, giving new impetus and energy to the business her father and grandfather had built.

Father and daughter work together side by side every day to guarantee the excellence of Maus Italia and support all customers worldwide with competence and passion: the company's distinctive traits.



Stefano Agostino CEO - Mechanical Engineer

Anna Agostino COO - Mechanical and Management Engineer



In-house production of each component Workshop 4.0 and 24/7 production control

The production of Maus Italia branded items is entirely carried out in Bagnolo Cremasco, in the heart of an Italian industrial area 30 km southeast of Milan.

The company boasts a 4.0 workshop equipped with state-of-the-art machinery, an in-house heat treatment room and a final inspection department that allow Maus Italia to independently manage every phase of the manufacturing process of its wide range of products whilst maintaining high quality standards.



Quality first. Design and development

One of Maus Italia's strengths is its willingness to understand its customers' needs.

Our technical department is always ready to find operational solutions to the most complex applications, even via feasibility studies. We develop accurate work processes, draw with FEM analyses to verify our mechanical-structural performance and optimise the manufacturing process of each component.

Ready To Deliver

A well-stocked and complete warehouse of finished products enables Maus Italia ship quickly to customers all over the world according to a ready-to-deliver logic.

The warehouse is fully located within our premises in Bagnolo Cremasco at controlled temperatures and conditions to guarantee the maximum safety and quality of Maus Italia products for all our customers.

Quality, environment and safety policy

Research, quality and safety are the watchwords of Maus Italia Spa.

Maus Italia has several projects underway aimed at increasingly sustainable development and integrates environmental concerns into its business model. The company's actions, behaviour and development choices are focused not only on the short run but rather mainly on a medium and long-term horizon.



Every day in over 80 country worldwide

Find an official distributor in your country



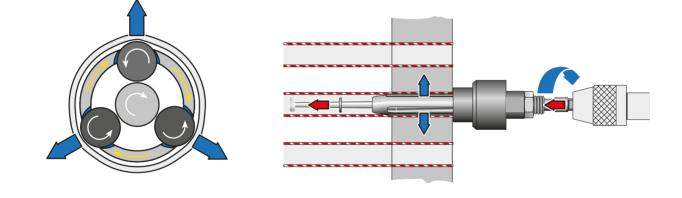


Tube rolling

Tube rolling is a cold mechanical deformation process to achieve a sealing coupling between the tube and the tube sheet.

The process is achieved by enlarging the tube and reducing the wall thickness against the surface of the tube sheet hole by using a special tool: the tube expander. The expander is introduced into the tube by the operator with its mandrel fully retracted until the collar touches the tube sheet. The mandrel is then pushed forwards and comes into contact with the rolls. Due to friction the rolls rotate and come into contact with the tube, giving to the cage a rotary movement, causing the forward feeding of the mandrel.

The rolls expanded by the forward feeding of the mandrel, expand the tube until it is in contact with the tube-sheet hole and, by the further process of rolling, they crush the tube thickness against the tube-sheet hole wall.





Torque control pneumatic rolling machines

for tube bundle heat exchangers manufacture and maintenance

By its Minirol, Fastrol, Macrol and Masterol series, Maus Italia offers a flexible and cost-efficient solution to use tube expanders. The Maus Italia pneumatic rolling machines are swift, light, and safe and they are the ideal solution for both manufacturers who are equipping themselves to expand tubes for the first time and maintenance operators who want to operate on-site in a safe and high quality environment.

Minirol

Torque control pneumatic rolling machine with automatic reverse from 1/4" to 1/2" (6.3 to 12.7 mm) tubes

Up to 1/2" (12,7 mm)





Pneumatic torque-controlled tube rolling system for tube diameters from 3/4" to 1.1/4" (19,0 mm to 31,8 mm)

Up to 1.1/4" (31,8 mm)



Macrol

Wide range of torque control pneumatic rolling machines suitable from 3/4" to 2.1/4" (19,0 to 58,0 mm) tubes

Up to 2.1/4" (58 mm)



Masterol

Right angle torque control pneumatic rolling machines suitable for boiler tubes up to 4" (101,6 mm)

Up to 4" (101,6 mm)




Minirol

Torque-control pneumatic rolling machine with automatic reverse for tube diameters from 6,3 mm to 12,7 mm (from 1/4" to 1/2")

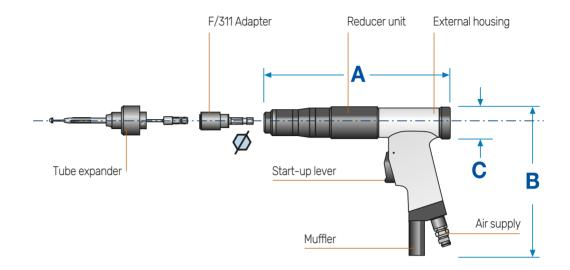
The Minirol series torque control rolling machines with automatic reverse are designed to expand small diameter tubes. They are extremely ergonomic, productive and of high quality, and particularly suitable for manufacturers for the assembly of tube sheet to be used in refrigeration and air conditioning field.











Minirol models

Model		Minirol 2400	Minirol 1100	Minirol 600
Rotation speed	Rpm	2400	1100	600
Minimum torque	Nm - Ft Lbs.	0,2 (0.15)	0,3(0.22)	0,4(0.30)
Maximum torque	Nm - Ft Lbs.	2,4 (1.77)	5,2(3.84)	9,5(7.01)
Inlet pressure	Bar – Psi	6,3 / 92	6,3 / 92	6,3 / 92
Air consumption	I/min - c.f.m.	380 (13.4)	420 (14.8)	420(14.8)
Hex drive	mm / inches	6,3 (1.4)	6,3(1.4)	6,3(1.4)
Air feeding threaded attachement		1/4" G / 19 BSP	1/4" G / 19 BSP	1/4" G / 19 BSP
Tube max ø outside - Fe	errous	6,3 mm (1/4")	9,5 mm (3/8")	12,7 mm (1/2")
Tube max ø outside - Fe	errous	12,7 mm (1/2")	15,9 mm (5/8")	19,0 mm (3/4")
Adapter	Code	F/311 - 1/4"	F/311 - 1/4″	F/311 - 3/8"
Dimension Lenght	mm / inches	240 (9.5)	260(10.2)	310 (12.2)
Dimension Height ø	mm / inches	50(2)	50(2)	50(2)
Width	mm / inches	193 (7.6)	193 (7.6)	193 (7.6)
Weight	Kg / Lbs.	1,24 (2.74)	1,36 (3.00)	1,80 (3.97)
		RAL 7035	RAL 7035	RAL 7035

- > Carrying case
- > Minirol tube rolling system
- > Instruction manual
- > F/311 quick release adapter
- > Lubricator
- > Flexible air supply tube: ø 12x8 mm / L 10 m
- > Air inlet 1/4" GAS tube attachement
- > Silencer
- > Set of blades for motor
- > Screwdriver for torque adjustment
- > Auxiliary handgrip



Lightweight and convenient

The Minirol tube rolling system is easily transportable in its convenient carrying case







Pneumatic torque-controlled tube rolling system for tube diameters from 19 mm to 31.8 mm (from 3/4" to 1.1/4")

The pneumatic torque-controlled tube rolling system of the Fastrol series is designed to be used on construction sites and in tube bundle repairs directly on chemical and petrochemical plants.

The Fastrol series comes in 3 different versions to cover a wide range of tubes, providing the motor spindle with great sensitivity or power, depending on the chosen version.



Added values

- > Made of aluminium
- > Lightweight and robust
- > Compact and easy to handle
- > Built-in adjustable torque control (with automatic stop at set threshold)
- > Guaranteed uniformity of processing
- > Reversible









- > Carrying case
- > Fastrol tube rolling system
- > Instruction manual
- > Quick coupling FST-3/8"
- > Lubricator
- > Flexible air supply tube: ø 23x13 mm / L 6 m
- > Set of blades for motor
- > Set of service keys



Lightweight and convenient

The Fastrol tube rolling system is easily transportable in its convenient carrying case

Macrol

Wide range of torque control pneumatic rolling machines suitable for tube diameters from 19 mm to 58 mm (from 3/4" to 2.1/4")

The Macrol series is produced in 5 different versions able to cover a wide range of tubes, guaranteeing to the main driving shaft an extreme sensitivity or power depending on the version chosen.

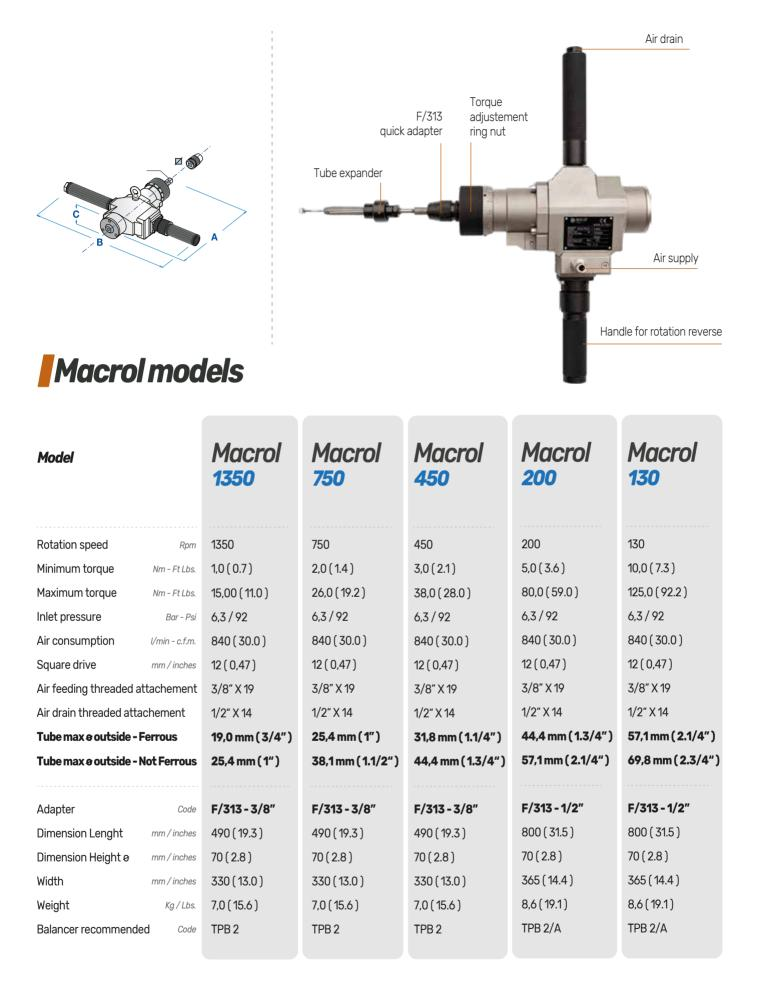


The Macrol series torque controlled pneumatic rolling machines are designed to be used at yards as well as to repair tube sheets directly on-site in chemical and petrochemical plants.









- > Carrying case
- > Macrol pneumatic rolling machine
- > Instruction manual
- > F/313 quick release adapter
- > Lubricator
- > Air inlet flexible tube: 23x13 mm L=6m
- > Coiled tube for air drain: L=2.5m
- > Service wrenches set
- > Set of blades for motor

Lightweight and convenient

The Macrol tube rolling system is easily transportable in its convenient carrying case





Masterol


Right angle torque control pneumatic rolling machines suitable for boiler tubes up to 101,6 mm (4")

The Masterol right angle torque control pneumatic rolling machines are particular suitable to expand tubes in boilers. The 360° manoeuvrability enables to use them in hardly reachable areas. The torque selection is made easier thanks to a graduated adjustement ring nut.



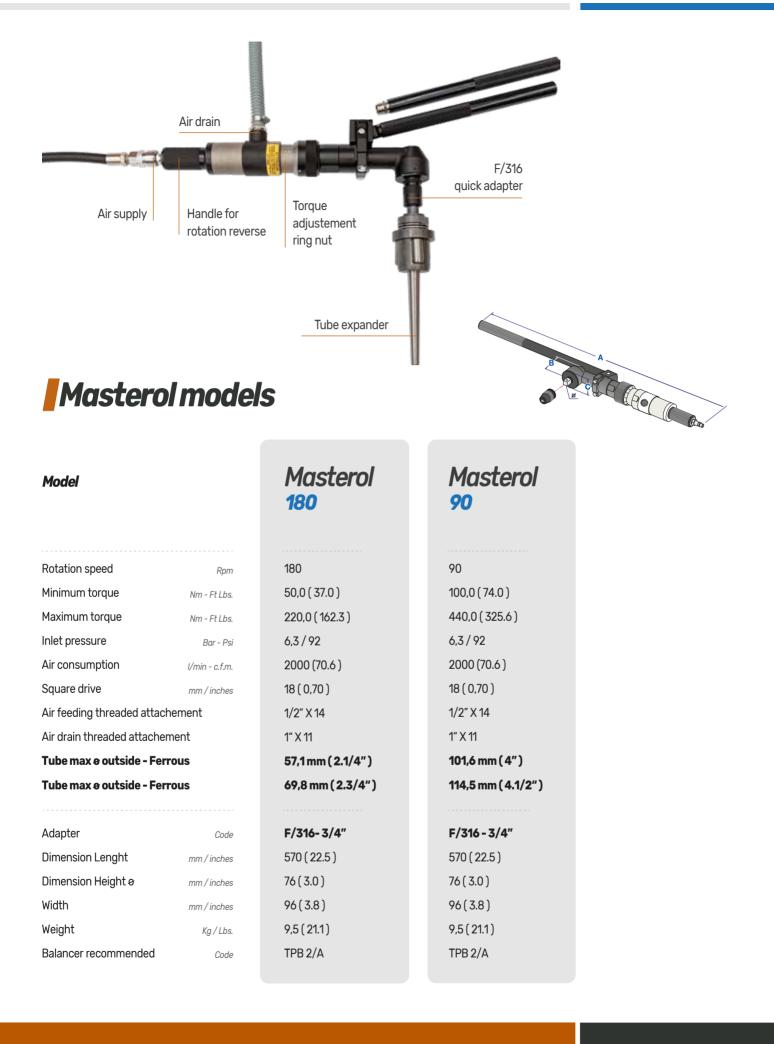


- In aluminium and steel
- Light and heavy-duty
- Compact and handy
- Built-in adjustable torque control
 (with automatic stop at the set torque)
- Uniform tooling guaranteed
- Repeatability with +/-3% tolerance
- Reversible
- Torque control indipendent from air pressure











- > Carrying case
- > Masterol pneumatic rolling machine
- > Instruction manual
- > F/316 quick release adapter
- > Lubricator
- > Air inlet flexible tube: 23x13 mm L=6m
- > Coiled tube for air drain: L=2.5m
- > Service wrenches set
- > Set of blades for motor

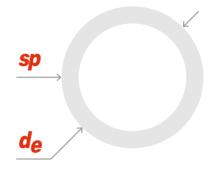












Tube dimensions and features


d _e	10 B.W.G	11 B.W.G	12 B.W.G	13 B.W.G	14 B.W.G	15 B.W.G	16 B.W.G	17 B.W.G	18 B.W.G	19 B.W.G	20 B.W.G	21 B.W.G	22 B.W.G
inches mm sp →	inches mm 0.134 3,40	inches mm 0,120 3,05	inches mm 0,109 2,77	<i>inches mm</i> 0,095 2,41	inches mm 0,083 2,11	<i>inches mm</i> 0,072 1,83	inches mm 0,065 1,65	inches mm 0,058 1,47	<i>inches mm</i> 0,049 1,24	inches mm 0,042 1,07	<i>inches mm</i> 0,035 0,89	<i>inches mm</i> 0,032 0,81	inches mm 0,028 0,71
1/4" (6,3)	-	-	-	-	-	-	-	-	0,152 - 3,8	0,166 - 4,1	0,180 - 4,5	0,186 - 4,7	0,194 - 4,9
3/8" (9,5)	-	-	-	_	0,209 - 5,3	0,231 - 5,8	0,245 - 6,2	0,259 - 6,5	0,277 - 7,0	0,291 - 7,3	0,305 - 7,7	0,311 - 7,9	0,319 - 8,1
1/2" (12,7)	-	-	-	0,310 - 7,9	0,334 - 8,5	0,356 - 9,0	0,370 - 9,4	0,384 - 9,7	0,402 - 10,2	0,416 - 10,5	0,430 - 10,9	0,436 - 11,1	0,444 - 11,3
5/8" (15,9)	-	-	0,407 - 10,3	0,435 - 11,1	0,459 - 11,7	0,481 - 12,2	0,495 - 12,6	0,509 - 12,9	0,527 - 13,4	0,541 - 13,7	0,555 - 14,1	0,561 - 14,3	0,569 - 14,5
3/4" (19,0)	0,482 - 12,2	0,510 - 12,9	0,532 - 13,4	0,560 - 14,2	0,584 - 14,8	0,606 - 15,3	0,620 - 15,7	0,634 - 16,0	0,652 - 16,5	0,666 - 16,8	0,680 - 17,2	0,686 - 17,4	0,694 - 17,6
7/8" (22,2)	0,607 - 15,4	0,635 - 16,1	0,657 - 16,6	0,685 - 17,4	0,709 - 18,0	0,731 - 18,5	0,745 - 18,9	0,759 - 19,2	0,777 - 19,7	0,791-20,0	0,805 - 20,4	0,811 - 20,6	0,819 - 20,8
1" (25,4)	0,732 - 18,6	0,760 - 19,3	0,782 - 19,8	0,810 - 20,6	0,834 - 21,2	0,856 - 21,7	0,870 - 22,1	0,884 - 22,4	0,902 - 22,9	0,916 - 23,2	0,930 - 23,6	0,936 - 23,8	0,944 - 24,0
1.1/4" (31,8)	0,982 - 25,0	1,010 - 25,7	1,032 - 26,2	1,060 ÷ 27,0	1,084 - 27,6	1,106 - 28,1	1,120 - 28,5	1,134 - 28,8	1,152 - 29,3	1,166 - 29,6	1,180 - 30,0	1,186 - 30,2	1,194 - 30,4
1.1/2" (38,1)	1,232 - 31,3	1,260 - 32,0	1,282 - 32,5	1,310 - 33,3	1,334 - 33,9	1,356 - 34,4	1,307 - 34,8	1,384 - 35,1	1,402 ÷ 35,6	1,416 ÷ 35,9	1,430 ÷ 36,3	1,436 - 36,5	1,444 - 36,7
1.3/4" (44,4)	1,482 ÷ 37,6	1,510 ÷ 38,6	1,532 ÷ 38,8	1,560 - 39,6	1,584 ÷ 40,2	1,606 ÷ 40,7	1,620 ÷ 41,1	1,634 ÷ 41,4	1,652 - 41,9	1,666 - 42,2	1,680 - 42,6	1,686 - 42,8	1,694 - 43,0
2" (50,8)	1,732 - 44,0	1,760 - 44,7	1,782 - 45,2	1,810 - 46,0	1,834 - 46,6	1,856 - 47,1	1,870 - 47,5	1,884 - 47,8	1,902 - 48,3	1,916 - 48,6	1,930 - 49,0	1,936 - 49,2	1,944 - 49,4
2.1/4" (57,1)	1,982 - 50,3	2,010 - 51,0	2,032 - 51,5	2,060 - 52,3	2,084 - 52,9	2,106 - 53,4	2,120 - 53,8	2,134 - 54,1	2,152 - 54,6	0,166 - 4,1	-	-	-
2.1/2" (63,5)	2,232 - 56,7	2,260 - 57,4	2,282 - 57,9	2,310 - 58,7	2,334 - 59,3	2,356 - 59,8	2,370 - 60,2	2,384 - 60,5	2,402 - 61,0	0,291 - 7,3	-	-	-
2.3/4" (69,8)	2,482 - 63,0	2,510 - 63,7	2,532 - 64,2	2,560 - 65,0	2,584 - 65,6	2,606 - 66,1	2,620 - 66,5	2,634 - 66,8	2,652 - 67,3	0,416 - 10,5	-	-	-
3" (76,2)	2,732 - 69,4	2,760 - 70,1	2,782 - 70,6	2,810 - 71,4	2,834 - 72,0	2,856 - 72,5	2,870 - 72,9	2,884 - 73,2	2,902 - 73,7	0,541 - 13,7	-	-	-
3.1/4" (82,6)	2,982 - 75,8	3,010 - 76,5	3,032 - 77,0	3,060 - 77,8	3,084 - 78,4	3,106 - 78,9	3,120 - 79,3	3,134 - 79,6	3,152 - 80,1	0,666 - 16,8	-	-	-
3.1/2" (88,9)	3,232 - 82,1	3,260 - 82,8	3,282 - 83,3	3,310 - 84,1	3,334 - 84,7	3,356 - 85,2	3,370 - 85,6	3,384 - 85,9	3,402 - 86,4	0,791-20,0	-	-	-
3.3/4" (95,2)	3,482 - 88,4	3,510 - 89,1	3,532 - 89,6	3,560 - 90,4	3,584 - 91,0	3,606 - 91,5	3,620 - 91,9	3,634 - 92,2	3,652 - 92,7	-	-	-	-
4" (101,6)	3,372 - 94,8	3,760 - 95,5	3,782 - 96,0	3,810 - 96,8	3,834 - 97,4	3,856 - 97,9	3,870 - 98,3	3,884 - 98,6	3,902 - 99,1	-	-	-	-
4.1/4" (108,0)	3,982 - 101,2	4,010 - 101,9	4,032 - 102.4	4,060 - 103,2	4,084 - 103,8	4,106 - 104,3	4,120 - 104,7	4,134 - 105,0	4,152 - 105,5	-	-	-	-
4.1/2" (114,3)	4,232 - 107,5	4,260 - 108,2	4,282 - 108,7	4,310 - 109,5	4,334 - 110,1	4,356 - 110,6	4,370 - 111,0	4,384 - 111,3	4,402-111,8	-	-	-	-



Use tube expanders manufactured by Maus Italia. Download our general catalogue for tube expanders and choose the right one for you



mausitalia.it/eng/catalogs





mausitalia.it



The reported technical data may vary at any time without notice. This document is to be considered purely indicative and does not constitute a prdduct offer. © Maus Italia S.p.A. - All rights reserved