



Hydrex 5003

Ultra high pressure hydraulic system for heat exchanger tubes expansion

Production

Tubes expansion





A winning story since 1961

The Beginning

At the end of the 1950s, Domenico Franco Agostino became the Italian representative of Albert Otto, a German manufacturer of tube expanders. In 1961 Franco Agostino's Albert Otto Italiana was founded and in 1972, after purchasing an area of 10,000 square metres in the municipality of Bagnolo Cremasco, Maus Italia Sas was established.

The Growth

In 1976 his son Stefano, a mechanical engineer, joined the company. Together with his father, he studied products, introduced new machinery onto the market and filed the first patents by Maus Italia. Above all, Stefano was firmly convinced that people are the very heart of a company's success. Therefore, he invested in human capital by valuing people and roles, and he surrounded himself with skilled operators as well as technical, commercial and administrative collaborators. The result was a winning, competent and proactive team.

His daughter Anna - also a mechanical engineer - has been working in the company since 2016, giving new impetus and energy to the business her father and grandfather had built.

Father and daughter work together side by side every day to guarantee the excellence of Maus Italia and support all customers worldwide with competence and passion: the company's distinctive traits.



Stefano Agostino CEO - Mechanical Engineer

Anna Agostino

COO - Mechanical and Management Engineer











In-house production of each component Workshop 4.0 and 24/7 production control

The production of Maus Italia branded items is entirely carried out in Bagnolo Cremasco, in the heart of an Italian industrial area 30 km southeast of Milan.

The company boasts a 4.0 workshop equipped with state-of-the-art machinery, an in-house heat treatment room and a final inspection department that allow Maus Italia to independently manage every phase of the manufacturing process of its wide range of products whilst maintaining high quality standards.



Quality first. Design and development

One of Maus Italia's strengths is its willingness to understand its customers' needs.

Our technical department is always ready to find operational solutions to the most complex applications, even via feasibility studies. We develop accurate work processes, draw with FEM analyses to verify our mechanical-structural performance and optimise the manufacturing process of each component.

Ready To Deliver

A well-stocked and complete warehouse of finished products enables Maus Italia ship quickly to customers all over the world according to a ready-to-de-liver logic.

The warehouse is fully located within our premises in Bagnolo Cremasco at controlled temperatures and conditions to guarantee the maximum safety and quality of Maus Italia products for all our customers.

Quality, environment and safety policy

Research, quality and safety are the watchwords of Maus Italia Spa.

Maus Italia has several projects underway aimed at increasingly sustainable development and integrates environmental concerns into its business model. The company's actions, behaviour and development choices are focused not only on the short run but rather mainly on a medium and long-term horizon.



Every day in over 80 country worldwide

Find an official distributor in your country





The expansion process

Hydraulic expansion finds its best application in the expansion of the welded tubes for the approach to the tube-sheet hole. Exceptionally fast and competitive single pass execution, in special way for expansion lengths exceeding 100 mm (\approx 4") where it replaces the traditional expansion for the approach of the welded tubes.

Requested data

Maus Italia designs and manufactures dedicated tools for hydraulic expansion (probes) according to the following customer data:

Di Tube inner diameter
de Tube outer diameter
sp Tube thickness

dim Expanded tube inner diameter

Df Diameter of the hole on the tube-sheet

SP Tube-sheet thicknessLe Expansion lengthRE Expansion depth

Distance between expansion and tube-sheet (flush)
 m1(yp1)
 Tube material according to standards ("yeld point")
 Tube-sheet material according to standards ("yeld point")

t Drilling pitch

n Number of tubes to expand

A Introduction of the probe in the tube

It must be carried out by trying to keep the probe perpendicular to the tube-sheet surface until it is fully inserted.

B Water loading (low pression)

Through the equipped HWH-4000 water pipe DW-5, demineralized water is loaded in a couple of seconds, filling the gap between the probe and the tube to expand, until a pressure of 150 Bar (2170 psi) is reached.

C Achievement of the high pression

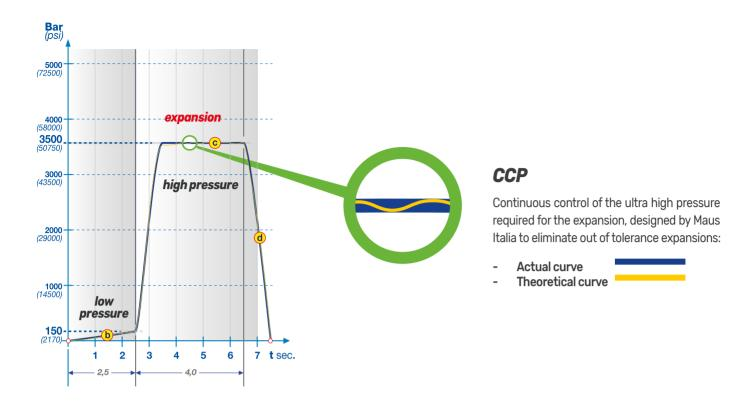
Water pression increases constantly in the following four seconds, always controlled by the CCP software supplied, until 3500 Bar (50750 psi) are reached, in the example taken into consideration. The expansion has taken place, correctly.

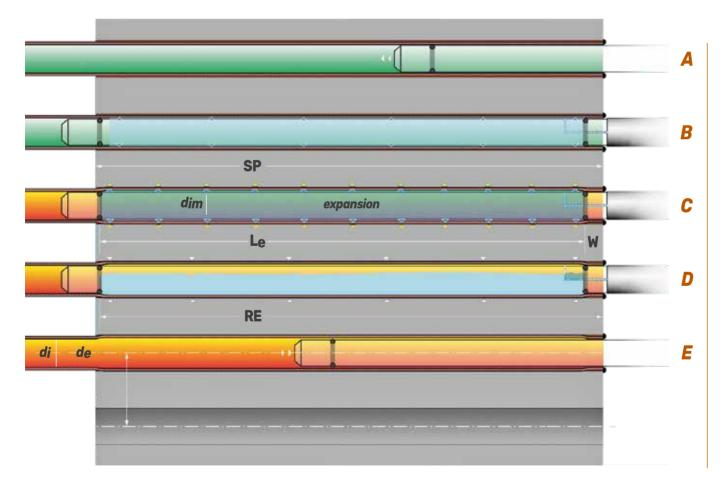
Water recovery

In less than one second th DW-5 demineralized water is recovered in the tank, through the water pipe HWH-4000, ready to be reused in the next expansion process.

Extraction of the probe

Pag. 4 ENG / REV 02/23





Duration and pressure values as shown below and in the graph are only an example, and may vary according to the data provided.

Pag. 5 ENG / REV 02/23



Hydrex system

Ultra high pressure hydraulic system for heat exchanger tubes expansion

Attentive to the increasingly stringent specifications dictated by designers in petrochemical field, Maus Italia designs and builds Hydrex 5003, the fourth generation of a product acclaimed by our customer for more than 40 years.



Guarantee of repeatability

± 1,5% of the pressure at the probe



Up to 5000 bar (72500 Psi)

Ultra high pression



No crevice corrosion

Hydrex 5003

Maus

Market Source

Ma

Pag. 7 ENG / REV 02/23

Electrical cabinet

Electrical cabinet according to CEI EN 60204-1

Hydraulic system

All hydraulic components are inside of the cabinet carter





Control console

Control console equipped with a 9" wide touch screen display for an intuitive control of all operating parameters

Thanks to its last generation touch screen control panel, the Hydrex 5003 ensures an extremely simple learning and daily use. Innovative software designed by Maus Italia facilitates the daily work:

CCP

It allows the continuous control of the high pressure set for the expansion, as designed by Maus Italia to eliminate out of tolerance expansions.

SAC

Advanced calculation system aimed to define the working suggested pressure according to the tube and tube-sheet features.

Storage on USB key of:

- · set programs
- report of pressure values

Repeatability tolerance

Selection of the desired language

Realtime display of:

- pressure (Bar)
- pressure diagram (Bar)
- cycle time
- · count of hydraulic expansions performed

Pag. 8 ENG / REV 02/23

Special settings

Settings of special parameters for the complete customization of all the machine functions.



SAC

A real calculator dedicated to the definition of the correct pressure, on the basis of the customer data.



Parameter setting

Panel for setting all the parameters needed for building the theoretical diagram of the hydraulic expansion.



Tack expansion

Control interface (only for Hydrex 5003 S) to manage the tube pre-welding positioning.



CCP

Dedicated software for the continuous control of the set expansion pressure and the allowed tolerances.



Expansions reports

Each expansion cycle performed is traced together with its reference parameters and logged to a report file.



Pressures and time

Pressure setting for oil and water circuits, tolerances and times of automatic expansion cycle.



Graphic report

Diagram of each expansion cycle, for a visual inspection of the correctness of the set curve.






Hydrex 5003

Ultra high pressure hydraulic system for expanding heat exchangers tubes with minimum inside diameter of 7,00 mm (0.276")

An evolution of the previous version, Hydrex 5003, it features:

- a new model of light probe holder equipped with a highly ergonomic handle, made of aluminium and special materials suitable for ultra high pressures
- update of the mechanics and electronics that make it extremely handy, flexible and unique in its kind
- **new software** that allows the operator to export/print in standard PDF format the diagram of each approach, to assure a very high repeatability (±1.5%)



Pag. 10 ENG / REV 02/23

The Hydrex 5003 includes:

- Hydraulic Power Unit mounted on a trolley, equipped with a 9" wide touch screen control panel and dedicated CCP and SAC software

- **Probe holder HDP-4001** with quick coupling for probe replacing, integrated remote control and 5 m (16.4 Ft) electric connection cable
- 5 m (16.4 Ft) HWH-4000 ultra high pressure hose connecting the controller to the probe.

According to the dimensional features of the expansion to carry out, Maus Italia delivers the appropriate tools (called probes).



Pag. 11 ENG / REV 02/23

Hydrex 5003 S

Hi-Tech ultra high pressure hydraulic system far controlled positioning of tubes (prior to welding) and probe (during tube expansion)

Hydrex 5003 S is the 'full optional' version of series 5003, that Maus Italia has developed for typical usage in the nuclear sector.

In addition to what described for the base model, with the Hydrex 5003 S the following items are also supplied:

- The device HF-6000 for positioning the tube "tack expansion" before welding, that, connected to Hydrex 5003 S with a power cable and two hydraulic hoses, ensures a gentle approach of the tube to the hole in the tube-sheet by clamping the tube, a reliable reference point with respect to the tube-sheet surface (flush recessed or protruding), thus providing the preconditions for a proper operation of a TIG orbital welding unit.
- The device 2TH-400 that, anchored to the tubes adjacent to the tube to expand on the tube-sheet, holds the HDP-4001 probe support and holds the probe within the tube in the longitudinal position, as prescribed by design, during the expansion process.



Pag. 12 ENG / REV 02/23

PDP

Example of a probe with variable diameter designed to avoid contamination during the expansion process. Built according to customer specifications.

HDP-4001

Probe holder

- Ergonomic
- Lightweight
- Integrated remote controller (24v)





Hydraulic anchoring device

Longitudinal position, expansion guaranteed

- Preserves the inner tube sheet from crevice corrosion
- Preserves the welding (external tube sheet)

Reduction of operator effort



HF-6000

Portable hydraulic system (tack expansion)

- Radial positioning guaranteed
- Integrated remote controller (24V)
- Positioning of the tube without contamination








2TH-400

Hydraulic device for supporting the probe holder HDP-4001 and for maintaining the probe longitudinal position

The 'double tube holder' includes two identica! hydraulic expansion tools (called 'noses ') manufactured according to the customer data, mounted on the HDP-4001 probe holder through a steel bracket that assures a full freedom of adjustment.

The operator, at each hydraulic expansion, together with the probe, inserts the 2 'noses' of the device 2TH-400 inside two pipes located near the tube to expand. The expansion and anchoring of such noses will maintain the probe in longitudinal position, to ensure that both sides of the expanded portion will follow the design specifications, independently from the strength and the diligence of the operator.

In addition to assuring the operator safety, it greatly reduces the operator effort in maintaining the probe correct position during the expansion process of each tube.



His device eliminates the crevice corrosion and the cracks in the weld

Maximum accuracy of the expansion position

No crevice corrosion

Pag. 15 ENG / REV 02/23

HF-6000

Portable Hydraulic System 'Tack expansion' for the controlled positioning of the tubes prior to welding

HF-6000 is a portable hydraulic head with polymer ring expansion tool to avoid contamination during the locking process. The main function of this system is to lock the tubes into the desired position by making a careful approach to the tube-sheet hole, to ensure a reliable reference point with respect to the tube-sheet surface (flush recessed or protruding), thus providing the preconditions for a proper operation of a TIG orbital welding unit.

The Hydrex 5003 S control software allows to calibrate the adhesion strength of the tube to the wall of the hole. **The minimum application inside diameter is 12 mm (0.039').**

Even in this case, according to the dimensional characteristics provided by the customer, the Maus Italia proposes and manufactures the appropriate expansion tools and related spare parts.



Pag. 16 ENG / REV 02/23

Sonde ad aggancio rapido

Quick coupling probes with fixed and variable diameter for the hydraulic tubes expansion, for use with the probe holder HDP-4001

The tools proposed by Maus Italia for use with Hydrex 5003 and Hydrex 5003 S include three different quick-coupling probes models to be mounted on the probe holder HDP-4001.

Each type of probe is designed and manufactured by Maus Italia according to the data provided by customers.

FDP

Fixed diameter probe.

It is provided for expansions of tubes in the di range 7.0 to 30.0 mm (0,315" fino a 0, 181")

VDP

Variable Diameter Probe. Particularly suited to compensate for the manufacturing tolerances of the tubes. It is provided for expansions of tubes in the di range 15.9 to 50.8 mm (0,626" fino a 2")

PDP

Variable Diameter Probe.

Specifically designed for the nuclear sector, with technical precautions aimed to prevent metal contamination.

It is provided for expansions of tubes in the di range 13.0 to 30.0 mm (0.512" fino a 0.181")





Maus Italia technical staff is available to recommend the ideai solution by making available its 40+ years of experience in hydraulic expansion.

In addition to the characteristics of the materials employed and the position of the tube with respect to the tube sheet (flush to the tube sheet, recessed or protruding), the main parameters needed to define the size of the recommended mandrel are:

- di Tube inner diameter
- Le Expansion length
- W Distance between expansion and tube-sheet

Pag. 17 ENG / REV 02/23

Utensili espansori

Quick coupling polymer ring expander tools, for locking the tubes to the tube-sheet before welding, for use with system HF-6000 (tack espansion)

The tools proposed by Maus Italia for use with the full optional version Hydrex 5003 S and the system HF-6000 include steel tools with quick coupling, series TTE, and a series of rings made of expandable polymer to ensure the locking of the tube inside the tube-sheet hole, without any contamination.



TTE

Expander tool with rings made of expandable polymer.

It is available for expansions of tubes in the di range 8.0 to 30.0 mm (0.315" fino a 0.181")

In addition to the characteristics of the materials employed and the position of the tube with respect to the tube sheet (flush to the tube sheet, recessed or protruding), the main parameters needed to define the size of the recommended mandrel are:

- **di** Tube inner diameter
- Le Expansion length
- W Distance between expansion and tube-sheet


Even in this case, the Maus Italia technical staff is available for recommending the best solution.

Hydraulic Expansion Service

Tube mapping / Hydraulic expansion / Expansion reports

More teams of Maus Italia specialized operators, equipped with Hydrex 5003 are available to assist your staff, at the appropriate time, in carrying out hydraulic expansions.

Pag. 18 ENG / REV 02/23



Technical features

System

Supply

Voltage Frequency Installed power

Dimensions

Lenght A
Width B
Height C
Weight (empty)
Weight (full loader)
Colours
Height for transport Ct

Packing weight
Degree of protection

Packing dimensions

Capacità

Oil tank Flow rate Max pressure (h2o)

Hydrex 5003

400 Volt (3 Ph) 50 Hz 7.5 Kw

1600 mm (62,99 inches) 600 mm (23,62 inches) 1600 mm (62,99 inches) 440 Kg (970 Lb) 550 Kg (1213 Lb) 7030 - 7035 RAL 1330 mm (52,36 inches) 1830x980x1660 mm (72.05x38.58x65.35 inches) 610 Kg (1344 Lb)

80 Lt (21.13 GalUS) 8 Lt (2.11 GalUS) 5000 Bar (72500 Psi)

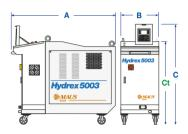
IP 55

Hydrex 5003 S

400 Volt (3 Ph) 50 Hz 7.5 Kw

1600 mm (62,99 inches) 600 mm (23,62 inches) 1600 mm (62,99 inches) 470 Kg (1036 Lb) 580 Kg (1279 Lb) 7030 - 7035 RAL 1330 mm (52,36 inches) 1830x980x1660 mm (72.05x38.58x65.35 inches) 650 Kg (1433 Lb) IP 55

80 Lt (21.13 GaIUS) 8 Lt (2.11 GaIUS) 5000 Bar (72500 Psi)



HDP-4001

Supply

Voltage

Dimensions

Lenght Width Height Weight Colours

Degree of protection

Capacity

Max pressure (h2o)

Hydrex 5003

24 Volt DC

185 mm (7.28 inches) 75 mm (2.95 inches) 130mm (5.12 inches) 1,7 Kg (3.82 Lb) Al-0x - Inox IP 55

4000 Bar (58000 Psi)

Hydrex 5003 S

24 Volt DC

185 mm (7.28 inches) 75 mm (2.95 inches) 130mm (5.12 inches) 1,7 Kg (3.82 Lb) Al-0x - Inox IP 55

4000 Bar (58000 Psi)







Pag. 20 ENG / REV 02/23

HDP-4001+2TH-400

Supply

Voltage

Dimensions

Lenght Width

Height (

Weight Colours

Degree of protection

Capacity

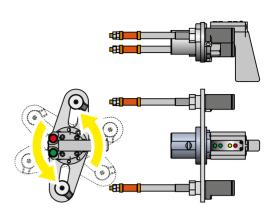
Max pressure (h2o)

Hydrex 5003 S

24 Volt DC

303 mm (11.93 inches) 75 mm (2.95 inches) 122÷227 mm (4.80÷8.94 inches) 3,2 Kg (7.05 Lb) Al-0x - Inox IP 55

4000 Bar (58000 Psi)



HF-6000

Supply

Voltage

Dimensions

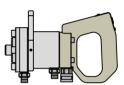
Lenght Width Height Weight Colours

Degree of protection

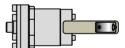
Hydrex 5003 S

24 Volt DC

211 mm (8.31 inches) 90 mm (3.54 inches) 145 mm (5.71 inches) 3,2 Kg (7.05 Lb) Al-0x - Inox IP 55







HWH-4000

Dimensions

Lenght

Capacity

Max pressure

Hydrex 5003

5 m (16.4 Ft)

4000 Bar (58000 Psi)

Hydrex 5003S

5 m (16.4 Ft)

4000 Bar (58000 Psi)

For use with pressure up to 5000 Bar (72500 psi)

Far the most demanding expansions, where the required pressure may reach up to 5000 Bar (72500 Psi) it will be necessary to move the pressure multiplier of the demineralized water (HX-5000) out of the Hydrex 5003. FDP probes can be directly bolted onta the HX-5000 unit. For the support connections and extension, the optional kit Hy-KIT-5000 is available, as per table in the page.

HyKIT-5000

Balancer TPB-20 Flexible hoses (Oil) Flexible hoses (H2O)

Hydrex 5003

Q.ty 1 Q.ty 2 Q.ty 1

Hydrex 5003 S

Q.ty 1 Q.ty 2 Q.ty 1

Pag. 21 ENG / REV 02/23

Heat exchanger's world

MAUS ITALIA SPA IS THE **WORLD LEADING MANUFACTURER** OF TOOLS AND MACHINES FOR THE PRODUCTION AND MAINTENANCE OF HEAT EXCHANGERS



Maus Italia S.p.A.

SP 415 KM 30 (nuova strada di arrocco) 26010 Bagnolo Cremasco (CR) Italy PIVA: 00141010199

Telefono: +39 0373 2370

expo@mausitalia.it www.mausitalia.it

Pag. 22 ENG / REV 02/23





mausitalia.it

